PRODUCT INFO



TRUNK-BAG Waterproof trunkbag for E-Bikes and other bikes


















Option: Rearlight, bottle cage with water bottle (all optional, not included)

height cm/in.	width cm/in.	depth cm/in.	vol. L/cu.in.	weight g/oz.	max. load kg/lbs.
17/20 / 6,7/7,9	32/12,6	18/7,1	10/610	980/34.6	10/22

SPECIFICATIONS:

- + Waterproof trunkbag for E-bikes and other bikes
- + Magnetic lid closure
- + Preparation for mounting standard bottle cages (bottle cage not included)
- + Elastic cord fixation on upper side
- + Twoinside pockets for valuables, one inside pocket for e-bike display
- + Flexible outside mesh pocket
- + Removablecarrying strap + Mounting option for tail light (tail light not included)
- + With ORTLIEBTop-Lockadapter system, universal fastening system for bicycle racks
- + Quick to install and easy to remove
- + Bag can be removed completely and without residue + Compatible with almost all racks from 80 to 160 mm width
- + Suitable for rack diameter of 8-16 mm
- + Twoconvenient release handles left and right
- + Anti-slip device prevents movement on the luggage carrier
- + Audible "click" sound when the hooks engage
- + Compatible with spring flap on bike carrier and E-bike racks (battery)
- + Hooks also work as parking feet

Contents: Trunk-Bagwith universal Top-Lock adapter system

Attention: Maximumload 10 kg/22 lbs.!

Note: A second rack level allows QL2.1/QL3.1 bags to be attached at the same time

Note: For reaching protection standard IP53 (5=dust protected, 3=protected against splash water coming 60° to the vertical) the lid of the bag must be closed completely. Once submerged, the bag is not waterproof


ORTLIEBSport art ikel GmbH · Rainstrasse 6 · 91560 · Heilsbronn, Germany · T +49 9872 800-0 · F +49 9872 800-266 · E info@ortlieb.com · www.ortlieb.com

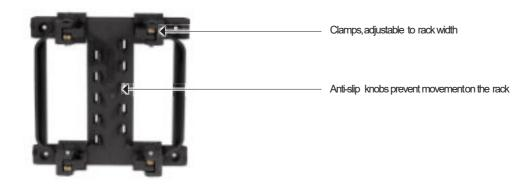


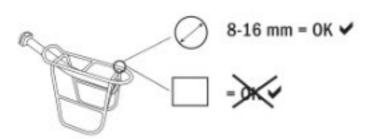
PRODUCT INFO



TOP-LOCK Universal adapter system for mounting bags and baskets on the bicycle racks

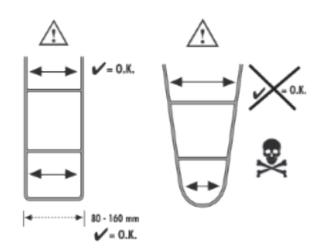












Top-Lockadapter must only be used on carriers with rectanglular base, e.g. left and right rails must be parallel to each other

E-TRUNK



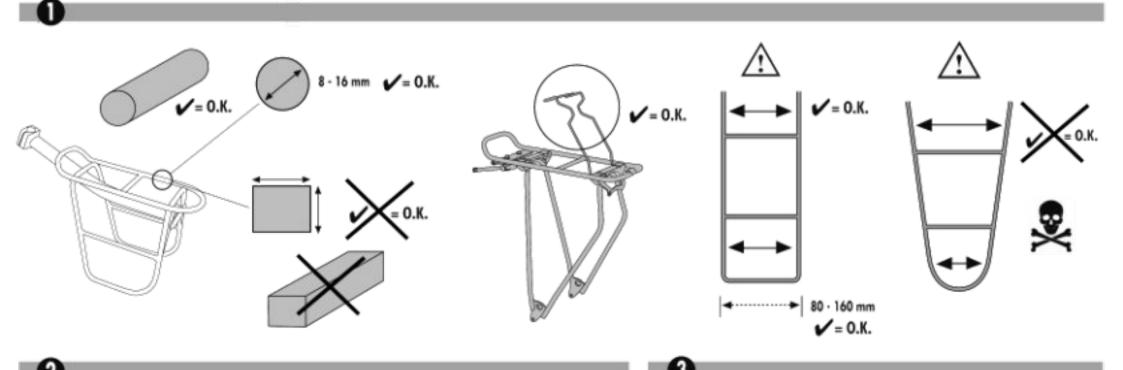


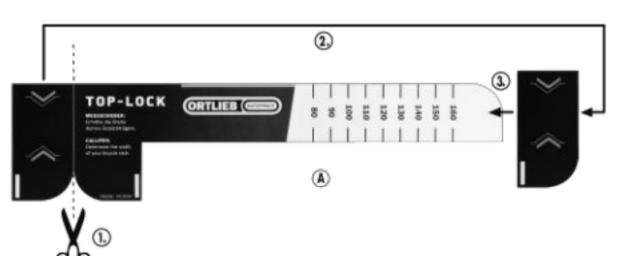
- G8 ASSEMBLY INSTRUCTIONS
- FR INSTRUCTIONS DE MONTAGE
- IT ISTRUZIONI DI MONTAGGIO
- ML MONTAGE HANDLEIDING
- DK MONTERINGSVEJLEDNING
- ES INSTRUCCIONES DE MONTAJE
- SE MONTERINGSANVISNING
- NO MONTERINGSANVISNING
- FI ASENNUSOHJEET
- PL INSTRUKCJA MONTAZU
- P 装着方法

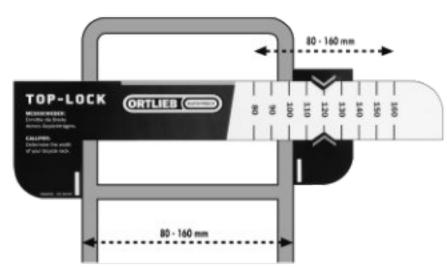


INHALT:
CONTENUS:
CONTENUC:
CONTENUTO:
INHOUD:
INDHOLD:
CONTENIDO:
INHEHÄLL:
INHHOLD:
SISÄLLYS:
ZAWARTOSC:
内容物点





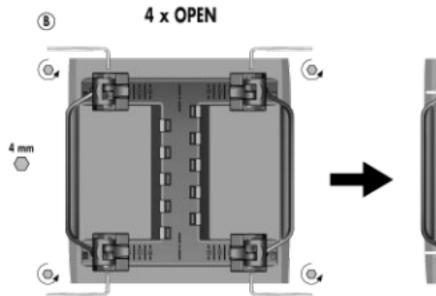


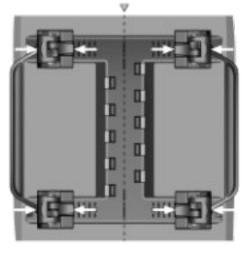




ADJUST

5 a. EXAMPLE





ADJUST

